

TOSHIBA INTERNATIONAL CORPORATION

3 PHASE INDUCTION MOTOR

VISIT OUR WEBSITE AT: www.toshiba.com/ind

MDSL0171-60 R00

ASSEMBLY



Issued Date 7/23/2021		Transmit #	
Issued By	dschoeck	Issued Rev	

TYPICAL MOTOR PERFORMANCE DATA

Model: 2504QDSC41A-R

HP	kW	Pole	FL RPM	Frame	Voltage	Hz	Phase	FL Amps
250	186	4	1785	S449T	575	60	3	238
Enclosure	IP	Ins. Class	S.F.	Duty	NEMA Nom. Eff.	NEMA Design	kVA Code	Ambient (°C)
TEFC	55	F	1.15	CONT	96.2	Α	Н	40 C

Load	HP	kW	Amperes	Efficiency (%)	Power Factor (%)
Full Load	250.00	186.4	238	95.4	82.5
¼ Load	187.50	139.8	185	94.6	80.1
∕₂ Load	125.00	93.2	137	92.7	73.6
∕₄ Load	62.50	46.6	97	87.1	55.1
No Load			90.3		5.2
Locked Rotor			1697		28.3

Torque							
Full Load	Locked Rotor	Pull Up	Break Down	Inertia			
(lb-ft)	(% FLT)	(% FLT)	(% FLT)	(lb-ft²)			
736	225	195	275	128.84			

	Safe Stall Time(s) Sound Pressure		Sound	Bearin	une*	Approx. Motor Weight	
			Pressure	Bearings*		Approx. Motor Weight	
	Colu	dB(A) @ 1M		DE	NDE	(lbs)	
	27	13	79.6	NU322C3	6318C3		

*Bearings are the only recommended spare part(s).

Motor Options: Product Family:Quarry Mounting:Footed,Shaft:T Shaft

Customer **Customer PO** Sales Order Project #

Tag:

All characteristics are average expected values.

TOSHIBA INTERNATIONAL CORPORATION · HOUSTON, TEXAS U.S.A.									
Engineering	SSuryani	D. Suarez	Doc.# / Rev	MPCF-1119 / 0					
Engr. Date	7/22/2021	Doc. Approved By	M. Campbell	Doc. Issued	6/8/2011				



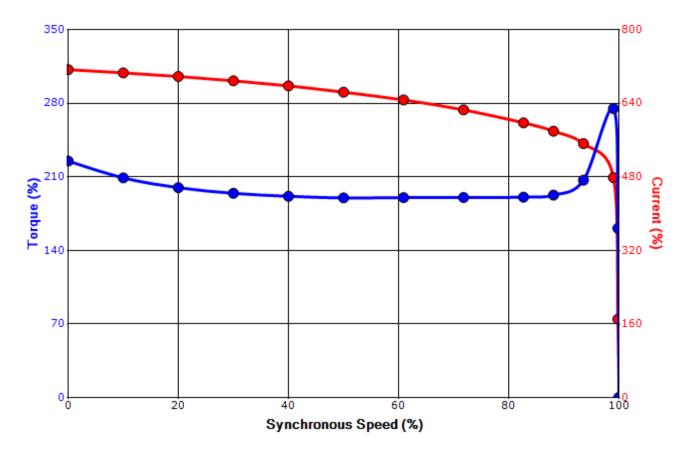
Issued Date	7/23/2021	Transmit #	
Issued By	dschoeck	Issued Rev	

SPEED TORQUE/CURRENT CURVE

Model: 2504QDSC41A-R

HP	kW	Pole	FL RPM	Frame	Voltage	Hz	Phase	FL Amps
250	186	4	1785	S449T	575	60	3	238
Enclosure	IP	Ins. Class	S.F.	Duty	NEMA Nom. Eff.	NEMA Design	kVA Code	Ambient (°C)
TEFC	55	F	1.15	CONT	96.2	Α	Н	40 C
Locked Rotor	Rotor wk ²				Torque			
Amps	Inertia	Full Load	Locked	Rotor	Pull Up)	Break	Down
Allips	(lb-ft²)	(lb-ft)	(%)		(%)		(%	%)
1697	128.84	736	225		195		2	75

Design Values





Customer	wk² Load Inertia (Ib-f	2) -
Customer PO	Load Typ	е -
Sales Order	Voltage (%	6) 100
Project #	Accel. Tim	е -

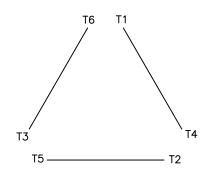
Tag:

All characteristics are average expected values.

TOSHIBA INTERNATIONAL CORPORATION · HOUSTON, TEXAS U.S.A.									
Engineering	SSuryani	Doc. Written By	D. Suarez	Doc.# / Rev	MPCF-1121 / 0				
Engr. Date	7/22/2021	Doc. Approved By	M. Campbell	Doc. Issued	6/8/2011				

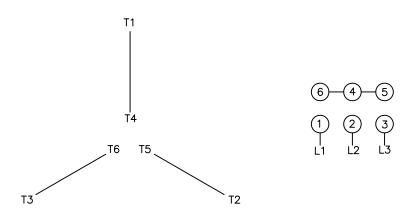
Motor Connection Diagrams 6 Leads

Across the Line Starting / Run - Delta:





Alternate Starting Connection - Wye:



Switch L1 and L2 to reverse rotation



Issued Date: 7/23/2021		Transmit #:	
Issued By:	dschoeck	Issued Rev:	

SPARE PARTS LIST*

Model: 2504QDSC41A-R

HP	kW	Pole	FL RPM	Frame	Voltage	Hz	Phase	FL Amps
250	186	4	1785	S449T	575	60	3	238
Enclosure	IP	Ins. Class	S.F.	Duty	NEMA Nom. Eff.	NEMA Design	kVA Code	Ambient (°C)
TEFC	55	F	1.15	CONT	96.2	Α	Н	40 C

 Bearings DE
 NU322C3 / 110RU03M3OX

 Bearings NDE
 6318C3 / 90BC03J3OX

*Bearings are the only recommended spare part(s).

Other than the grease used for regreasable bearings and the oil used for oil-lubricated bearings, Toshiba advises that there are no "use" parts. The only insurance spares that Toshiba suggests for these squirrel-cage induction motors are industry-standard and commercially available off-the-shelf bearings as noted above.

Motor components such as terminal boxes, fan covers and other machined parts are available on special request. In these cases, please advise our order entry department of the model and serial numbers found on the motor nameplate and a description of the needed components. With this information they will be able to furnish the current part number, price and availability.

Note: Our internal part numbers are subject to change without notice and are not published.

Customer	
Customer PO	
Sales Order	
Project #	

Tag:

All characteristics are average expected values.

TOSHIBA INTERNATIONAL CORPORATION · HOUSTON, TEXAS U.S.A.							
Engineering	SSuryani	Doc. Written By	D. Suarez	Doc.# / Rev	MPCF-1125 / 0		
Engr. Date	7/22/2021	Doc. Approved By	M. Campbell	Doc. Issued	6/8/2011		