DATA SHEET

Three Phase Induction Motor - Squirrel Cage

:

Customer

Date

13/04/2022

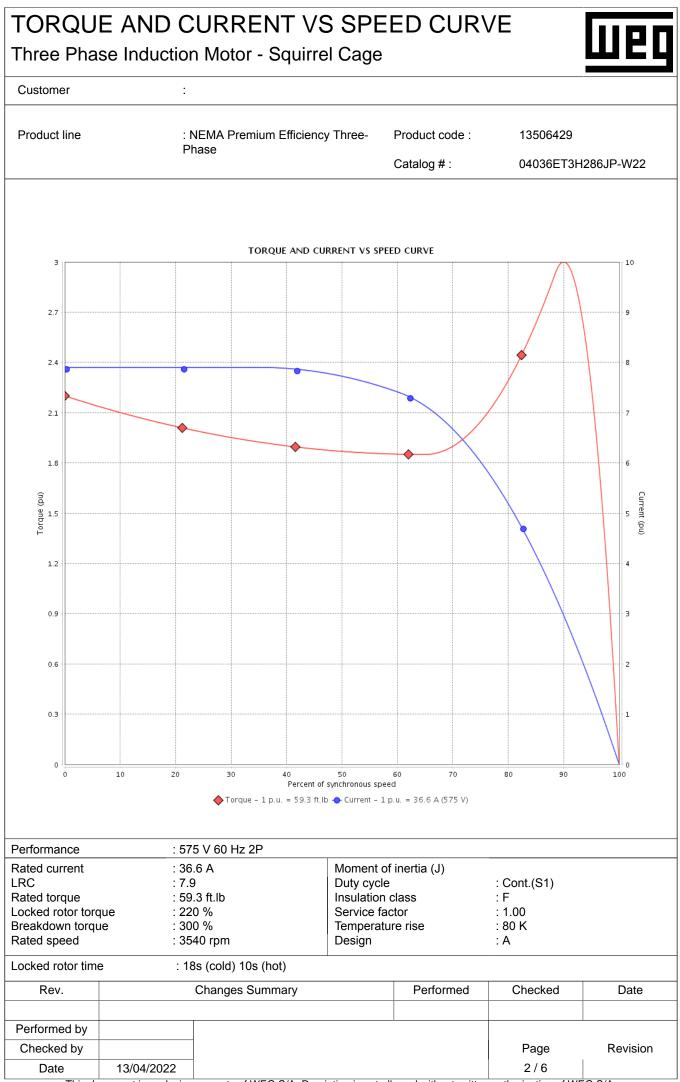
		: NEMA Premium Efficiency T Phase			11166-	Product code :	13506429	
						Catalog # :	04036ET3H	1286JP-W22
Frame Output Poles Frequency Rated voltage Rated current L. R. Amperes LRC No load current Rated speed Slip Rated torque		: 2 : 60 F : 575 : 36.6 : 289 : 7.9) : 9.7 : 354 : 1.6 : 59.3	HP (30 kW Hz V 3 A (Code J) 1 A 0 rpm 7 % 3 ft.lb)	Temper Duty cy Ambien Altitude Protecti Cooling Mountir Rotation Noise le Starting	t temperature on degree method ng n ¹	: 18s (cold) : 80 K : Cont.(S1) : -20°C to + : 1000 m.a : IP55 : IC411 - TI : F-1 : Both (CW : 72.0 dB(A : Direct On : 437 lb	+40°C .s.l. EFC and CCW)
Locked rotor torque Breakdown torque Insulation class Service factor Design		: 220 : 300 : F : 1.00 : A	%					
Output	25%	50%	75%	100%	Foundatio	on loads		
Efficiency (%) Power Factor	0.000 0.00	91.7 0.80	92.4 0.86	92.4 0.89	Max. trac Max. com		: 558 lb : 994 lb	
Bearing type Sealing Lubrication interv Lubricant amount Lubricant type Notes		:	63 V 14	<u>e end</u> 11 C3 'Ring 000 h 18 g Mol	bil Polyrex	Non drive end 6211 C3 V'Ring 17000 h 11 g EM		
must be eliminated (1) Looking the mo (2) Measured at 1 (3) Approximate w manufacturing pro	d. otor from t m and with reight subj ocess.	the shaft e h toleranc	end. e of +3dB(A).			based on tests w e tolerances stipu	
This revision repla must be eliminated (1) Looking the mo (2) Measured at 11 (3) Approximate w manufacturing pro (4) At 100% of full Rev.	d. otor from t m and with reight subj ocess.	the shaft e h toleranc ject to cha	end. e of +3dB(A).	power su			
must be eliminated (1) Looking the mo (2) Measured at 1 (3) Approximate w manufacturing pro (4) At 100% of full	d. otor from t m and with reight subj ocess.	the shaft e h toleranc ject to cha	end. e of +3dB(anges after	A).	power su	ipply, subject to th	e tolerances stipu	lated in NEM
must be eliminated (1) Looking the mo (2) Measured at 1 (3) Approximate w manufacturing pro (4) At 100% of full	d. otor from t m and with reight subj ocess.	the shaft e h toleranc ject to cha	end. e of +3dB(anges after	A).	power su	ipply, subject to th	e tolerances stipu	lated in NEM

Ше

This document is exclusive property of WEG S/A. Reprinting is not allowed without written authorization of WEG S/A.

Subject to change without notice

1/6



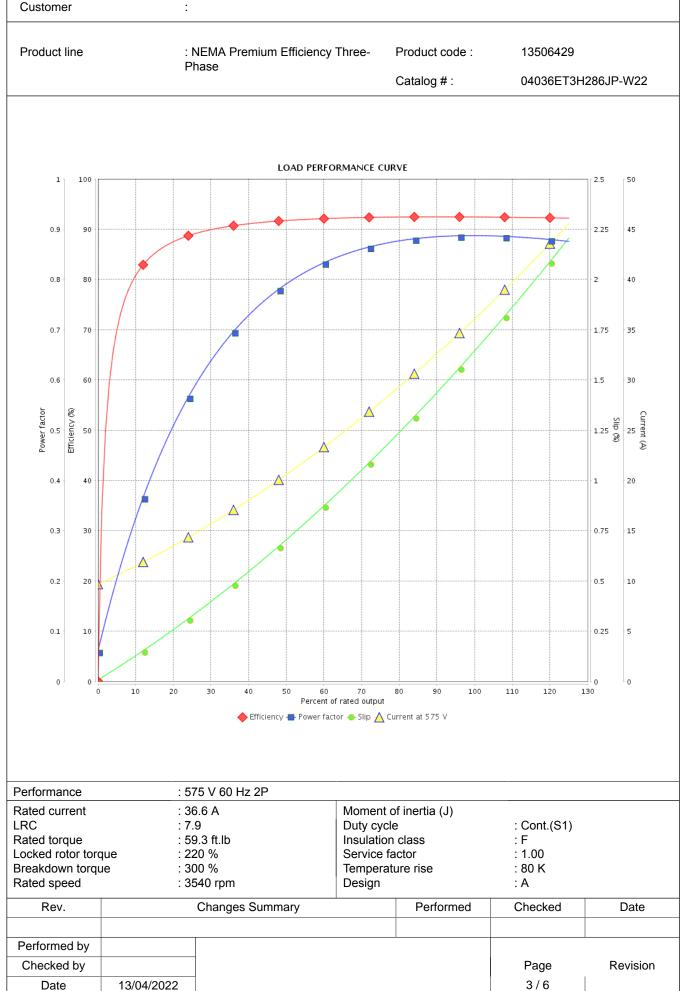
This document is exclusive property of WEG S/A. Reprinting is not allowed without written authorization of WEG S/A.

Subject to change without notice

LOAD PERFORMANCE CURVE

Three Phase Induction Motor - Squirrel Cage

Customer



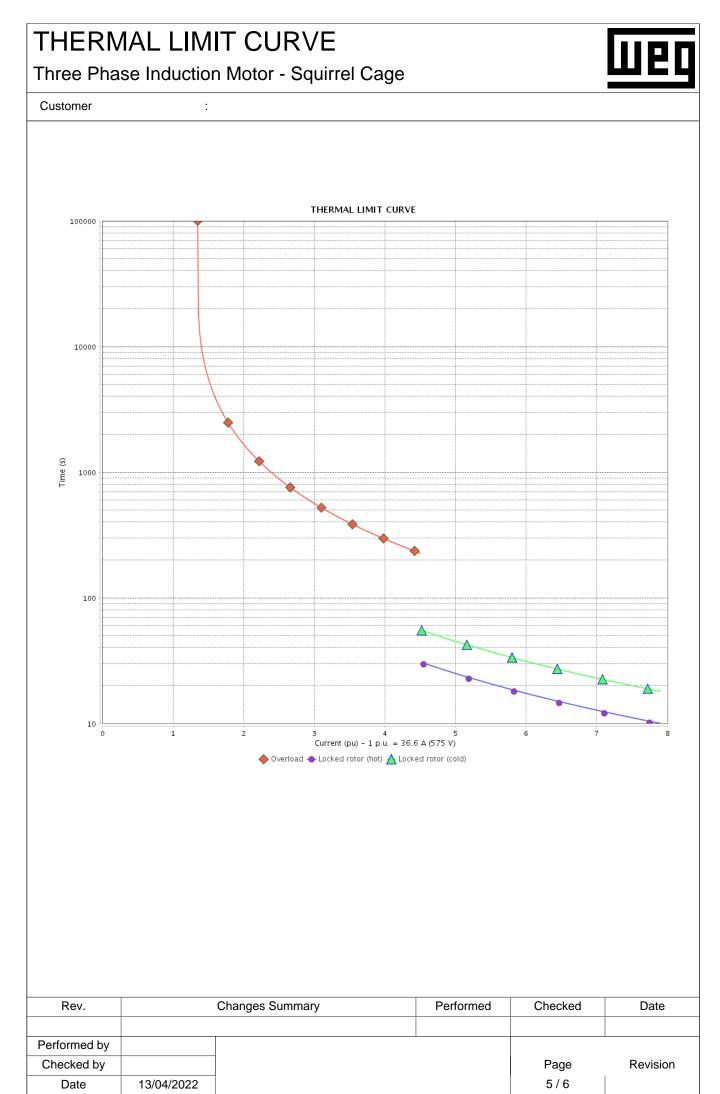
This document is exclusive property of WEG S/A. Reprinting is not allowed without written authorization of WEG S/A.

Subject to change without notice

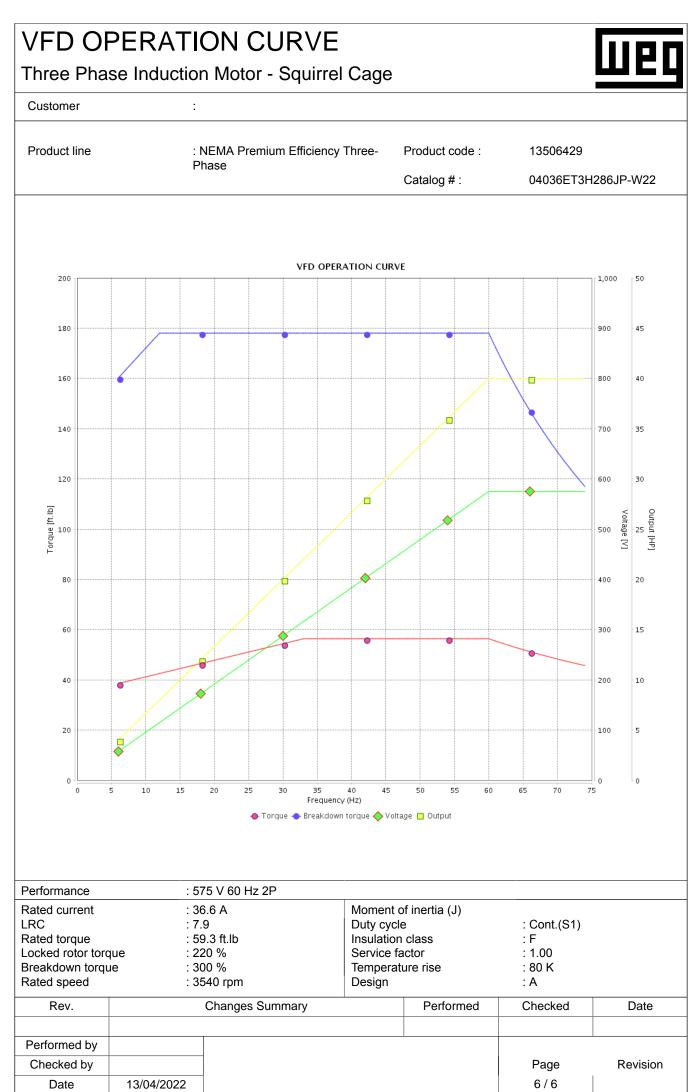
THERMAL LIMIT CURVE Three Phase Induction Motor - Squirrel Cage						
Customer	:	<u> </u>				
Product line	: NEMA Premium Efficiency Thre Phase	e- Product code : Catalog # :	13506429 04036ET3H286JP-W22			
Performance	: 575 V 60 Hz 2P					
Rated current LRC Rated torque Locked rotor torque Breakdown torque Rated speed	: 7.9 Du : 59.3 ft.lb Ins : 220 % Se : 300 % Ter	ment of inertia (J) ty cycle ulation class rvice factor nperature rise sign	: Cont.(S1) : F : 1.00 : 80 K : A			
Heating constant						

Rated speed	2 3540 rpm		Design		ΞA	
Heating constan	t					
Cooling constant	t					
Rev.		Changes Summary	hanges Summary		Checked	Date
Performed by						
Checked by		_			Page	Revision
Date	13/04/2022	_			4/6	
The sta			Contract all	and a state of the second second to a second	and hand and a strange of VA/I	

This document is exclusive property of WEG S/A. Reprinting is not allowed without written authorization of WEG S/A. Subject to change without notice

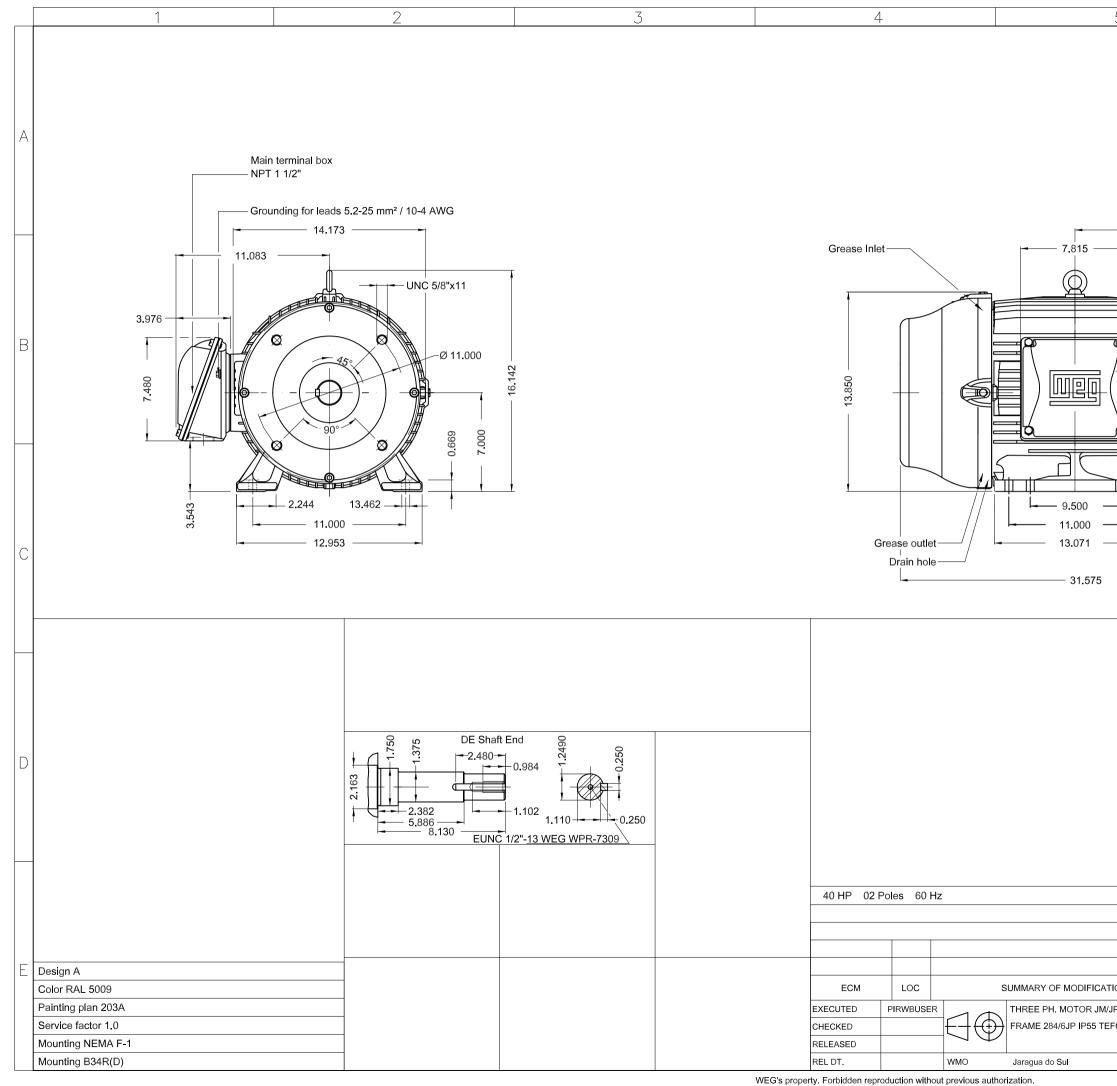


This document is exclusive property of WEG S/A. Reprinting is not allowed without written authorization of WEG S/A. Subject to change without notice



This document is exclusive property of WEG S/A. Reprinting is not allowed without written authorization of WEG S/A.

Subject to change without notice



	C	
	Gerease Inlet	in inches
	Α	Dimensions in inches
IONS EXECU	TED CHECKED RELEASED DATE VER	
IP/JET PUMP W22 PREM. EFF		
		A3
Product Engineeri		XME